

### **HE2000 Power Units**

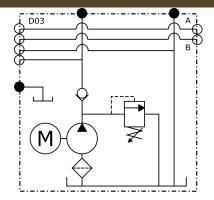
Part Number: N/A Model Code: HE2DA00020172A80AP6K2BL9N00

# **Product Capabilities**

Code - Pump Displacement	20 - 2.0/.122 W Series Pump
Pump Maximum Continuous Pressure	3335 PSI / 230 BAR
Code - Relief Valve Setting	172 - 172 Bar (2494 PSI)
Code - Flow Control Setting	A - None
Code - Reservoir Size / Material	AP - 15.2 LTR (4 GAL) STEEL, RECTANGULAR
Recommended Operating Viscosity	12 - 800 cSt (66 - 3600 SSU)
Maximum Cold Start Viscosity	2000 cSt (9000 SSU)
Operating Temperatures	-25°C - +80°C (-13°F - +175°F)
Fluid Cleanliness	ISO 18/14 or better

Concentric Rockford Inc. 2222 15th Street Rockford, IL 61104 Tel: 1-815-398-4400 www.concentricab.com E-mail: info.usro@concentricab.com

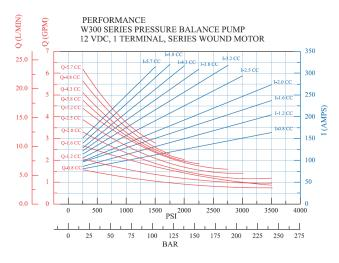
## Hydraulic schematic



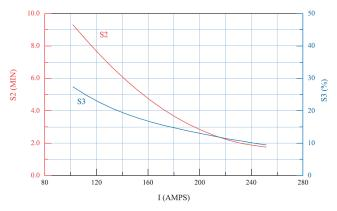
The information on this PDF datasheet and any associated models or drawings from the Concentric Hydraulic Product Configurator are for reference only. Concentric will not accept any responsibility for misapplications and reserves the right to modify its products without prior notice. Concentric does not accept responsibility or warranty products without prior application approval from Concentric engineering.



#### **Motor Performance**



S2 and S3 CURVES 12 VDC, 1 TERMINAL, SERIES WOUND MOTOR



These are performance curves for your power unit. You can use these curves to determine the amp draw and performances as well as run time restrictions.

For these charts, start on the horizontal axis and go up to find you parameters. THE S2/S3 % for DC motors are measured in minutes and % of a 5 minute duty cycle respectively.

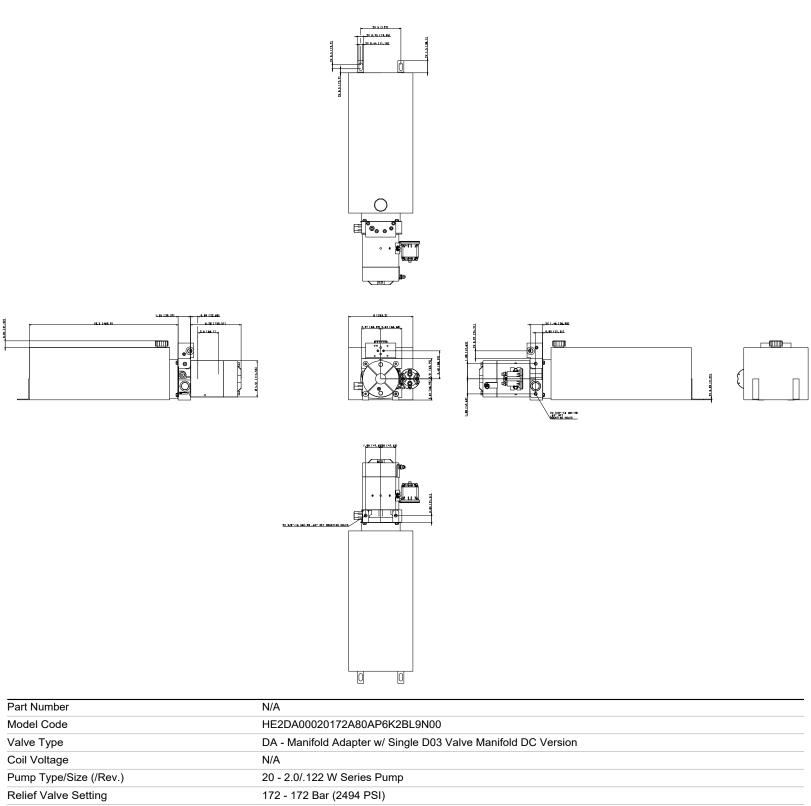
#### **Assembly Kit List**

HE2000 power units can easily be assembled from kits in our 130 standard capabilities program.

These kits can be purchased through your local distributor and assembled. Below is a list of the kits and quantities required for your power unit.

Kit Description	Kit Number	Qty.
Adapter Kit	#1303650	1
Port Plug Kit		
AC Motor Adapter Kit		
Valve Kit		
Solenoid Coil Kit		
Manifold Kit	#1300854	1
Cavity Plug Kit		
P.O. Check Kit		
Riser Block Kit		
Bolts Kit	#1300865	1
Pump Type Kit	#1303438	1
Relief Valve Setting Kit	#1303661	1
Flow Control Valve Kit		
Motor Kit	#1300027	1
Reservoir Kit	#1300909	1
Start Switch Kit	#1300939	1
Tube Kits Kit	#1300874	1

Concentric Rockford Inc. 2222 15th Street Rockford, IL 61104 Tel: 1-815-398-4400 www.concentricab.com E-mail: info.usro@concentricab.com The information on this PDF datasheet and any associated models or drawings from the Concentric Hydraulic Product Configurator are for reference only. Concentric will not accept any responsibility for misapplications and reserves the right to modify its products without prior notice. Concentric does not accept responsibility or warranty products without prior application approval from Concentric engineering.



172 - 172 Bar (2494 PSI)	
A - None	
80 - 12 VDC Single Term Standard Duty	
AP - 15.2 LTR (4 GAL) STEEL, RECTANGULAR	
6 - 6 O'Clock	
K - 12 VDC, 3-POLE	
2 - 12 O'Clock (Relative to the Motor Terminal)	
BL - Horizontal Reservoir Mounting, All Pump Series, 9 O'Clock Breather Orientation	
9 - 9 O´Clock	
N - None	
00 - No Accessories	
	A - None   80 - 12 VDC Single Term Standard Duty   AP - 15.2 LTR (4 GAL) STEEL, RECTANGULAR   6 - 6 O'Clock   K - 12 VDC, 3-POLE   2 - 12 O'Clock (Relative to the Motor Terminal)   BL - Horizontal Reservoir Mounting, All Pump Series, 9 O'Clock Breather Orientation   9 - 9 O'Clock   N - None