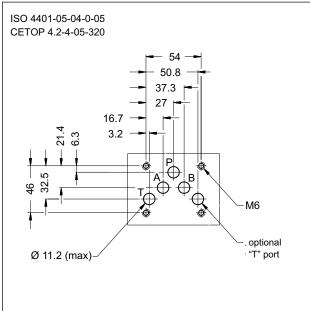
61 300/110 ED





MOUNTING INTERFACE



CONFIGURATIONS (see Hydraulic symbols table)

- "SP": controls the pressure on line P with discharge in T.
- "SAT": controls the pressure on line A with discharge in T.

PERFORMANCES (measured with mineral oil of viscosity 36cSt at 50°C)

Maximum operating pressure	bar	320
Minimum controlled pressure	bar	see ∆p - Q diagram
Maximum flow rate in the controlled line and in the free lines	l/min	100
Ambient temperature range	°C	-20 / +50
Fluid temperature range	°C	-20 / +80
Fluid viscosity range	cSt	10 ÷ 400
Fluid contamination degree	According to ISO 4406:1999 class 20/18/15	
Recommended viscosity	cSt	25
Mass: RQ4M-SP / RQ4M-SAT RQ4M-DT / RQ4M-D	kg	2,8 3,6

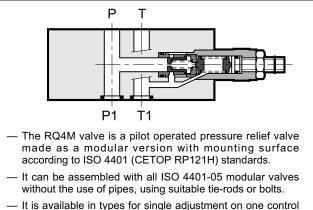
RQ4M PILOT OPERATED PRESSURE RELIEF VALVE

SERIES 51

MODULAR VERSION ISO 4401-05 (CETOP 05)

p max 320 bar
Q max 100 l/min

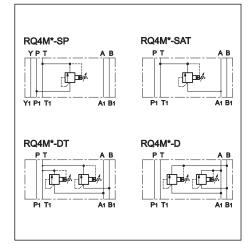
OPERATING PRINCIPLE



 It is available in types for single adjustment on one control line or dual on two control lines and with four different pressure adjustment ranges.

- This valve is normally used as a hydraulic circuit pressure limiting device.
- It is normally supplied with a hexagonal head adjustment screw, locking nut and limitation of the maximum adjustment travel.
- "DT": controls the pressure on lines A-B with discharge in T.
- "D": controls the pressure on lines A-B with crossed discharges.

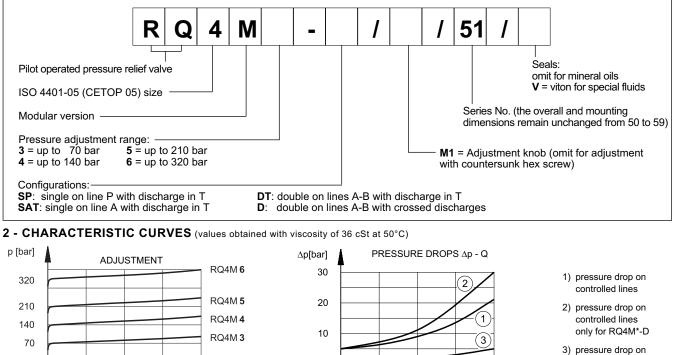
HYDRAULIC SYMBOLS



RQ4M SERIES 51

free lines

1 - IDENTIFICATION CODE



3 - HYDRAULIC FLUIDS

25

0

0

Use mineral oil-based hydraulic fluids HL or HM type, according to ISO 6743-4. For these fluids, use NBR seals. For fluids HFDR type (phosphate esters) use FPM seals (code V). For the use of other kinds of fluid such as HFA, HFB, HFC, please consult our technical department. Using fluids at temperatures higher than 80 °C causes a faster degradation of the fluid and of the seals characteristics. The fluid must be preserved in its physical and chemical characteristics.

0

25

50

75

100

Q [l/min]

0

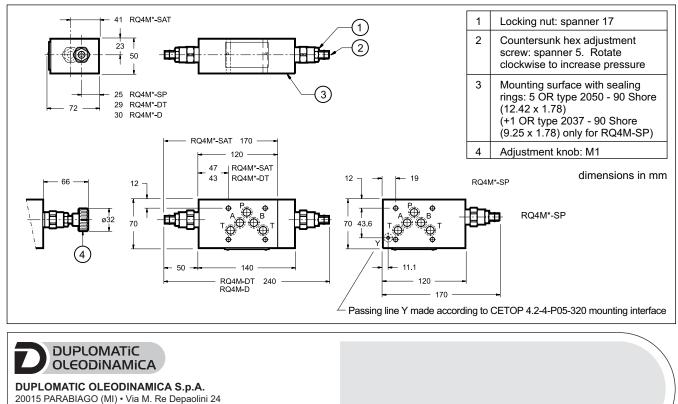
4 - OVERALL AND MOUNTING DIMENSIONS

50

75

100

Q [l/min]



Tel. +39 0331.895.111 Fax +39 0331.895.339

www.duplomatic.com • e-mail: sales.exp@duplomatic.com